

COMMENTARY

The fund returned positive 3.75% for the month of August 2022. Net exposure averaged 16% long, while gross averaged 123%. This brings our Calendar Year Return to positive 4.94% and since inception return to positive 23.47% p.a. net of fees.

Since 2019, we have been invested in the Uranium thematic. Our core perspective is that the end of the prolonged Uranium bear market is nearing, with demand significantly outstripping supply in the intermediate term. As part of our process, we constantly stress test our investment thesis and try to look at investment themes through a fresh set of eyes. Put simply if we had no position today, would we deploy fresh capital into this idea. With this in mind, we thought it would be instructive to update you, our fellow investors, on current thinking for our Uranium thesis and give reason why we still have extremely high conviction.

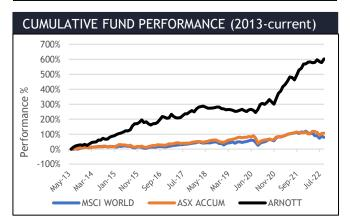
A nuclear energy renaissance is afoot, as the once shunned energy source now serves to decarbonise economies' energy supply chains. Nuclear Energy has multiple extremely attractive attributes - 24/7 availability, a small land footprint, low operating costs, and zero emissions that positions it as a growing source of energy. After more than a decade in the doldrums, these enviable attributes of nuclear energy are now being acknowledged by western policy makers, in response to the continuing energy crisis.

The most important of these western nations being Japan.

Back in 2011, in the wake of the Fukushima disaster, it was Japan that signed the death knell for the Nuclear Energy industry and started the Uranium bear market. In a recent policy pivot, Japan has not only decided to extend the life of existing reactors in operation but also restart as many as 17 idled nuclear power plants by next summer and invest in next generation reactors. The significance of this cannot be understated and is symbolic of the changing winds of fortune for uranium, bolstering demand into an already undersupplied market. *Page 2 continued*.

PERFORMANCE METRICS						
	From May 2013					
	Arnott	MSCI				
Annualised returns	23.47%	6.47%				
% Positive months	66.67%	63.06%				
Average monthly return	1.84%	0.61%				
Avg return in MSCI up months	1.69%	2.99%				
Avg return in MSCI down months	2.09%	-3.46%				
Best month	13.07%	12.66%				
Worst month	-6.09%	-13.47%				
Largest drawdown	-11.61%	-21.44%				
Longest drawdown (mths)	24	20				
Sortino	4.20	0.63				
Sharpe ratio	1.79	0.45				

CORRELATION TO ASSETS (2013 to Current)				
MSCI Index	0.06			
US Government Bond Index	-0.05			
US\$ Gold	0.02			
Bloomberg Commodities Index	-0.04			
Hedge Fund L/S	0.01			



MONTHLY SUMMARY METRICS						
NET RETURN	AV GROSS EXP	AV NET EXP				
3.75%	123%	16%				

STRATE	STRATEGY HISTORICAL PERFORMANCE (%)												
	Jan	Feb	Mar	Apr	May	Jun	Jul	Aug	Sep	Oct	Nov	Dec	Annual
2013						13.07	7.63	2.97	2.82	-2.69	5.23	-5.25	25.00
2014	7.61	6.56	2.43	0.77	8.87	-0.93	8.46	-3.78	0.34	7.78	3.24	1.92	51.59
2015	4.46	2.88	1.99	3.19	4.12	-0.52	3.44	11.47	5.23	0.00	3.67	5.72	55.80
2016	-6.09	2.14	-5.17	-2.83	3.30	0.40	2.69	7.49	6.29	-1.15	-2.34	0.48	4.33
2017	7.99	-4.01	-2.94	-0.34	0.43	4.08	4.21	-0.02	3.37	2.79	-2.32	5.51	19.58
2018	3.47	0.88	0.72	-1.68	-1.86	0.09	0.03	0.66	1.24	-0.18	-2.61	-0.50	0.12
2019	-1.33	0.20	-0.21	-0.95	-1.87	0.50	1.75	1.53	-1.91	-2.00	3.28	1.12	-0.04
2020	-2.03	-5.10	7.77	7.95	1.60	-1.31	3.22	4.56	-3.56	-3.90	9.33	8.24	28.38
2021	3.43	5.63	2.80	4.05	5.19	-0.48	-2.74	5.37	5.86	1.87	4.51	0.22	41.60
2022	1.61	0.17	-0.73	0.32	2.65	-1.85	-0.96	3.75					4.94

2013 - 2017 Data. Bondi Capital Investments Pty Ltd (managed account). Performance net of 0 & 25 fees. Currency AUD. Fund administered by Mainstream. Fund was not audited.

2018 - 2019 Data. Australian Unit trust. Performance net of 0 & 25 fees. Currency AUD. Fund administered by Mainstream. Fund audited by EY. 2019 - Current Data. Arnott Opportunities Fund (Cayman). Performance net of 0 & 25 fees. Currency USD. Fund administered by Mainstream. Fund audited by EY.

ARNOTT OPPORTUNITIES (CAYMAN) FUND FACTSHEET AUGUST 2022



COMMENTARY CONTINUED

The near-term demand outlook for Uranium is going from strength to strength as significant positive developments are coming from western economies, which had previously shunned nuclear energy:

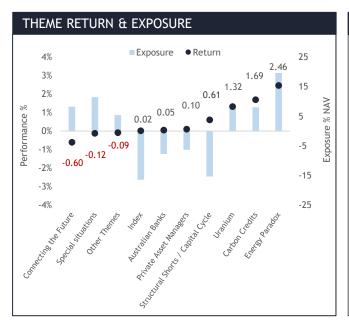
- The UK, Netherlands and France are all embarking on either new nuclear build outs or life extensions;
- The recently passed Inflation Reduction Act of 2022 in the United States has multiple positive for Nuclear Power in the United States with tax credits for existing producers and incentives for the advancement of Nuclear Energy; and
- Small Modular Reactors continue to accelerate forward with plans in the UK and Canada for deployment.

Uranium demand is outpacing production, causing a primary-supply-deficit of up to 65 million pounds this year, and estimated to continue expanding, with uranium demand forecast to grow by 150% by 2040, according to the latest Nuclear Fuel Report from the World Nuclear Association.

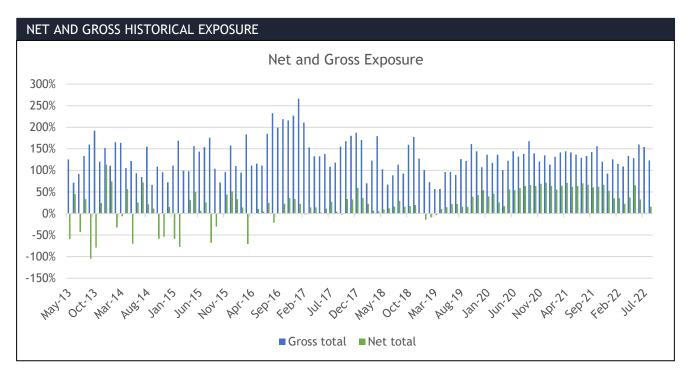
Uranium prices have increased by over 50% over the past 12 months. At US\$50 p/lb, uranium is still below the incentive cost to bring online new capacity. Mining companies have no incentive, nor the economic ability (especially given the current state of capital markets) to bring on new production below US\$60 - \$70 a pound.

With demand increasing, spot prices still trading below the industry incentive price and supply becoming increasingly uncertain. Baring a left tail event, we struggle to see how spot uranium prices would not continue their ascent higher in the coming months, with little to no downside, with market currently in a primary deficit and spot prices still trading well below incentive prices to bring online new production.









INVESTMENT STRATEGY

The Fund adopts an absolute return strategy, focusing on thematic investment opportunities with an equity bias. We seek to achieve the investment objective through our asymmetric investment approach which includes:

- 1. Finding what we perceive to be good quality investments based on our analysis; and
- 2. Not losing money in the pursuit of realising these investments.

We strive to achieve asymmetric returns though a thematic investment process. This has four pillars.

- 1. Find asymmetric themes;
- Invest in the best ideas within those themes;
- 3. Focus on macro drivers for risk & opportunities; and
- 4. Generate an asymmetric return profile.

ARNOTT OPPORTUNITIES (CAYMAN) FUND FACTSHEET AUGUST 2022



FUND INFORMATION				
BASE CURRENCY	USD	ARNOTT CAPITAL PTY LTD	AFSL License 233743 ABN 23086081889	
STRATEGY INCEPTION	1999	CIO KENNY ARNOTT	kma@arnott.com.au	
MINIMUM SUBSCRIPTIONS	USD \$100,000	CONTACT DETAILS	investor@arnott.com.au	
WITHDRAWALS	Monthly	PRIME BROKER	Morgan Stanley International PLC J.P. Morgan Securities PLC	
PERFORMANCE FEE	20%	FUND ADMINISTRATOR	Apex Group Ltd.	
MANAGEMENT FEE	1.5%	FUND AUDITOR	Ernst and Young	
SUBSCRIPTIONS	Monthly	LEGAL ADVISORS	Ernst and Young	

Disclaimer

This document is given to only wholesale clients (as defined in the Corporations Act 2001 (Cth)) by representatives of Arnott Capital Pty Limited (AFS Licence Number 233743) (Arnott). By viewing this document, you are representing that you are a wholesale client and agree to keep this document confidential. This document is directed at persons who are sophisticated investors with sufficient professional or other experience to properly assess the nature of the matter discussed herein. This document has been prepared for general information purposes only without taking into account any potential investors' personal objectives, financial situation or needs. It should not be relied upon by the recipient in making an investment decision. This document is intended to provide a general outline only and is not intended to be a definitive statement on the subject matter. The document is not intended to be relied upon by recipients given the contingent nature of the content matter.

Forward-looking information in this document is provided as a general guide only and should not be relied upon as an indication of the future performance of any financial products (including the Arnott funds). No representation is made as to future performance or volatility of the financial products. Persons should rely solely upon their own investigations in respect of the subject matter discussed in this document. Past performance information given in this document is given for illustrative purposes only and should not be relied upon as (and is not) an indication of future performance.

No representations or warranties, express or implied, are made as to the accuracy or completeness of the information, opinions and conclusions contained in this document. In preparing these materials, Arnott has relied upon and assumed, without independent verification, the accuracy and completeness of all information available to Arnott. To the maximum extent permitted by law, neither Arnott nor its director, employees or agents accept any liability for any loss arising in relation to this document. The offer of interests in the Arnott funds will only be made in the offering document for the respective fund.

Hong Kong

This document has not been reviewed or approved by any regulatory authority in Hong Kong. This document does not constitute an offer or invitation to the public in Hong Kong to acquire the units in the Fund. Accordingly, unless permitted by the securities laws of Hong Kong, no person may issue or have in its possession for the purposes of issue, this document or any advertisement, invitation or document relating to the units in the Fund, whether in Hong Kong or elsewhere, which is directed at, or the contents of which are likely to be accessed or read by, the public in Hong Kong other than in relation to the units of the Fund that are intended to be disposed of only to persons outside Hong Kong or only to "professional investors" (as such term is defined in the Securities and Futures Ordinance of Hong Kong (Cap. 571) and the subsidiary legislation made thereunder).

Singapore

This document is being furnished to you on the basis that you are an "institutional investor" (as defined in the Securities and Futures Act (Chapter 289) of Singapore) and on a confidential basis, solely for your information. This document may not be reproduced, disclosed, or distributed to any other person in Singapore. Arnott, as the responsible entity and manager for the Fund has not taken any steps to ensure that the capital markets products referred to in this document are suitable for any particular investor, and will not treat recipients as its customers by virtue of their receiving this document. This document has not been, and will not be, registered as a prospectus with the Monetary Authority of Singapore and this document is not intended to constitute an offering, and is not regulated by any financial supervisory authority pursuant to any legislation in Singapore. The investments or services referred to in this document may not be suitable for you and it is recommended that you consult an independent investment advisor if you are in doubt about such investments or investment services. Nothing in this document constitutes investment, legal, accounting or tax advice or a representation that any investment or strategy is suitable or appropriate to your individual circumstances or otherwise constitutes a personal recommendation to you.

ARNOTT OPPORTUNITIES (CAYMAN) FUND FACTSHEET AUGUST 2022



United Kingdom

The content of this communication has not been approved by an authorised person within the meaning of the Financial Services and Markets Act 2000 ("the Act"). Such approval is, unless an exemption applies, required by Section 21 of the Act. Reliance on this communication for the purpose of engaging in any investment activity may expose an individual to a significant risk of losing all of the property invested [or of incurring additional liability]. If you are in any doubt about the investment to which this communication relates you should consult an authorised person specialising in advising in relation to the investment(s) described herein.

This communication is exempt from the general restriction in Section 21 of the Act on the communication of invitations or inducements to engage in investment activity on the grounds that it is made to, and only directed at persons falling within [(a) article 49 of the Financial Services and Markets Act 2000 (Financial Promotion) (Order) 2005 ("the FPO") (high net worth companies, unincorporated associations or partnerships, the trustees of high value trusts, etc.)]; [(b) article 50 of the FPO (certified sophisticated investor) being persons who hold a current certificate in writing signed by an authorised person to the effect that they are sufficiently knowledgeable to understand the risks associated with the investment of the kind described in this communication together with a statement signed by them, within the period of 12 months ending on the day on which this communication is made, in the terms of the FPO;] [(c) persons having professional experience in matters relating to investments falling within article 19(5) of the FPO (investment professionals);] and (d) any persons to whom this communication may otherwise lawfully be made (together "Relevant Persons")

Any investments or investment activity to which this communication relates will only be available to Relevant Persons and will be engaged in only with such persons. If you are not a Relevant Person this communication is not intended for you and you should place no reliance and should not act upon it for any purposes.

United States

This document may not be distributed in the United States and does not constitute an offer to sell, or a solicitation of an offer to buy, securities in the United States. Any securities described in this document have not been, and will not be, registered under the US Securities Act of 1933 and may not be offered or sold in the United States except in transactions exempt from the registration of the US Securities Act, the US Investment Company Act of 1940 and applicable US state securities laws.